

Murata Power Solutions



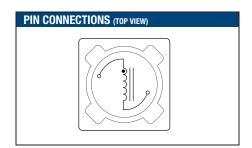
FEATURES

- RoHS compliant
- 0.28µH to 1.0mH
- Up to 8.7A loc
- Bobbin format
- Surface mount
- Integral EMI shield
- Compact size
- Tape and reel packaging
- UL 94V-0 materials
- J-STD-020-C reflow

DESCRIPTION

The 4600 series is a range of bobbin-wound, shielded inductors suitable for power-line filtering found in consumer electronics such as desktop computers, LED applications and GPS systems, as well as in a vast range of industrial and telecom applications including network hubs, bridges & routers, and high frequency wireless communication devices.

These surface mount inductors are extremely compact and have an integral shield, making them useful in EMI sensitive applications.







Shielded Surface Mount Power Inductors

TION GUIDE			
Order Code	Inductance (10kHz, 0.1VAc) ±20%	DC Current ¹	DC Resistance
	Nom.	Max.	Max.
	μН	Α	mΩ
46281C	0.28 (±30%)	8.7	8
46541C	0.54 (±30%)	7.7	10
46102C	1.0 (±30%)	6.8	13
46152C	1.5 (±30%)	6.3	15
46222C	2.2 (±30%)	5.0	21
46332C	3.3 (±30%)	4.3	29
46472C	4.7 (±30%)	3.7	37
46682C	6.8 (±30%)	3.1	52
46103C	10	2.4	66
46153C	15	2.2	94
46223C	22	1.8	120
46333C	33	1.45	190
46473C	47	1.25	260
46683C	68	1.05	360
46104C	100	0.86	500
46154C	150	0.72	720
46224C	220	0.57	1050
46334C	330	0.46	1850
46474C	470	0.39	2800
46684C	680	0.32	3900
46105C	1000	0.27	4900

7.3±0.2 (0.287±0.008) 4.55 (0.18) Max. 2.0±0.15 (0.079±0.006)

Recommended Footprint Details*

★ 1.1±0.25 (0.043±0.01)

*Distance between the outside ends of the terminations is 7.1 ± 0.1 (0.28 ± 0.004) Unless otherwise stated, all dimensions in mm (inches) ± 0.25 (0.010).

ABSOLUTE MAXIMUM RATINGS	
Operating temperature range	-40°C to 125°C
Storage temperature range	-40°C to 150°C

SOLDERING INFORMATION ²			
Peak reflow solder temperature	250°C		
Pin finish	Tin		

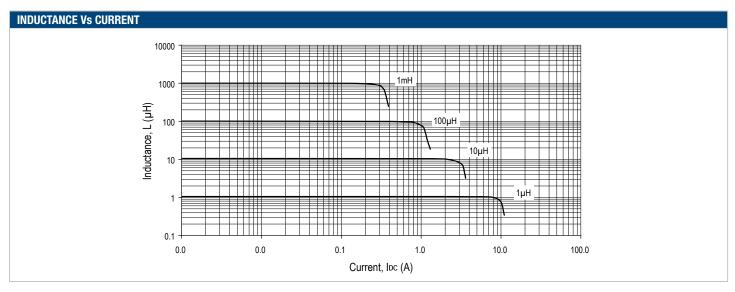
Specifications typical at $T_{\Delta} = 25^{\circ}C$

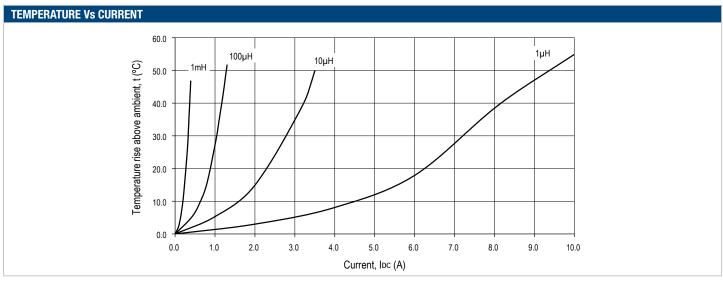
Package weight: 0.8g Typ.

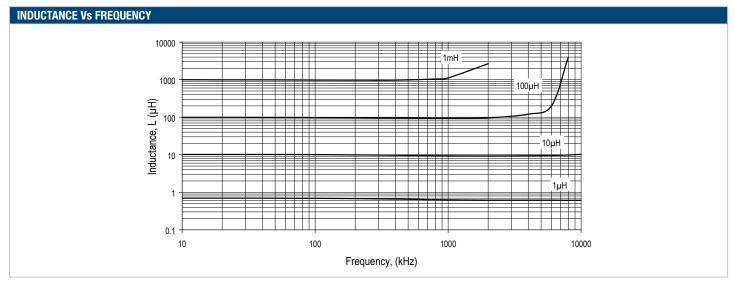
MECHANICAL DIMENSIONS

- 1 Maximum DC current occurs when either the inductance falls to 75% of its nominal value or when its temperature rise reaches 40°C, whichever is sooner.
- 2 For further information, please visit www.murata-ps.com/rohs

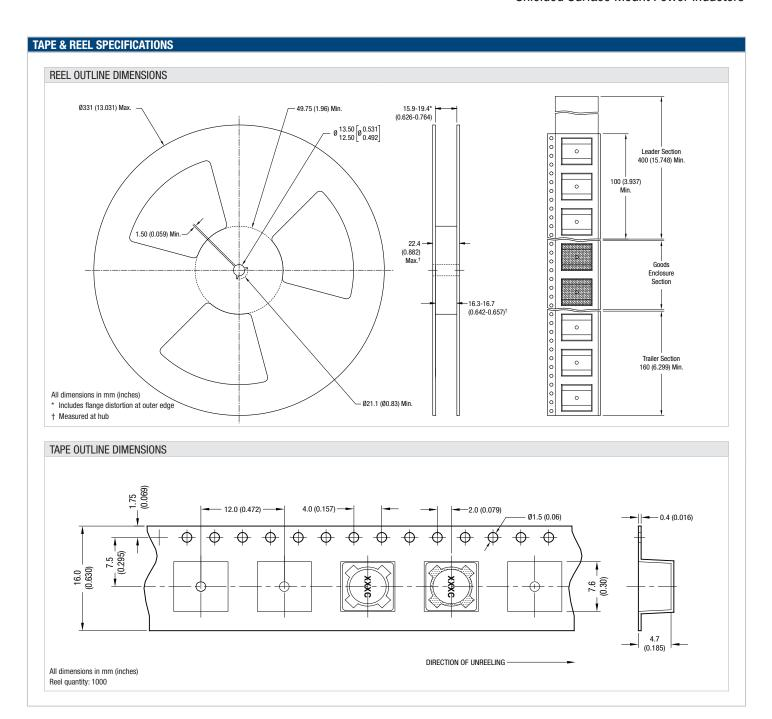
Shielded Surface Mount Power Inductors







Shielded Surface Mount Power Inductors



Murata Power Solutions, Inc. 11 Cabot Boulevard, Mansfield, MA 02048-1151 U.S.A. ISO 9001 and 14001 REGISTERED

Murata Power Solutions, Inc. makes no representation that the use of its products in the circuits described herein, or the use of other technical information contained herein, will not infringe upon existing or future patent rights. The descriptions contained herein do not imply the granting of licenses to make, use, or sell equipment constructed in accordance therewith. Specifications are subject to change without notice.